Diagonal Plows

PLOW

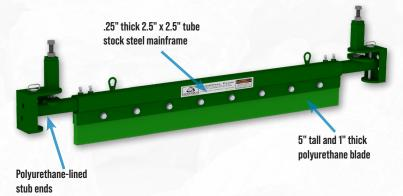




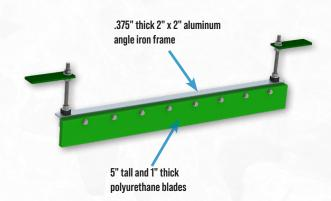
The Mine Duty Diagonal Plow may seem simple, but don't be fooled, it works! Thanks to the adjustable down pressure system, this single-minded plow will reduce your down time and increase your bottom line. This Plow is a mine duty plow, designed to do its job and do it well in the harshest of environments. It is designed with a .25" (6 mm) thick, 2.5" x 2.5" (63.5 mm x 63.5 mm) tube stock steel mainframe and anti-seize, urethane-lined stub ends for rugged performance and durability.

The Aluminum Diagonal Plow is best used in a quarry or environment where protection is needed at an affordable price. It is designed to be lightweight, yet durable, with a .375'' (9.5 mm) thick, $2'' \times 2''$ (51 mm x 51 mm) aluminum angle iron frame.

MINE DUTY DIAGONAL PLOW



ALUMINUM DIAGONAL PLOW



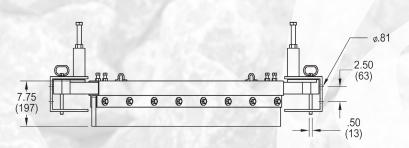
BENEFITS:

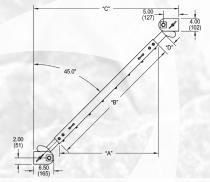
- Equipped with Kryptane® G83 polyurethane blade
- Rugged mainframe and blade design
- No hoses, cables, shocks, or mud-packed components to deal with
- Adjustable vanadian die spring tensioners (Mine Duty plow only)
- · Mine Duty systems come standard with safety chains
- · Wear travel limit mounting brackets on Mine Duty system
- · Weld- or bolt-in installation
- Mine Duty comes fully assembled, ready to install with easy, step-by-step instructions
- Aluminum Plow comes disassembled in a box, allowing for reduced shipping costs



MINE DUTY DIAGONAL PLOW SIZING INFORMATION

Dimensions - in. (mm)





Part Number	A		В		Min C		Max C		Min D		Max D	
	inches	(mm)	inches	(mm)	inches	(mm)	inches	(mm)	inches	(mm)	inches	(mm)
CP-DPA30-43M-G83	30.00	(762)	43.00	(1092)	40.50	(1029)	50.25	(1276)	4.25	(108)	11.25	(286)
CP-DPA36-51M-G83	36.00	(914)	51.00	(1295)	46.00	(1168)	56.00	(1422)	4.25	(108)	11.25	(286)
CP-DPA42-60M-G83	42.00	(1067)	60.00	(1524)	52.50	(1333)	62.25	(1581)	4.25	(108)	11.25	(286)
CP-DPA48-68M-G83	48.00	(1219)	68.00	(1727)	58.00	(1473)	68.00	(1727)	4.25	(108)	11.25	(286)
CP-DPA60-85M-G83	60.00	(1524)	85.00	(2159)	70.00	(1778)	80.00	(2032)	4.25	(108)	11.25	(286)
CP-DPA72-102M-G83	72.00	(1829)	102.00	(2591)	82.00	(2083)	92.00	(2337)	4.25	(108)	11.25	(286)

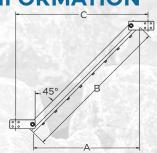
Notes:

- Standard sizes shown above. Other sizes are available from 16" (406 mm) to 96" (2438 mm).
- Min and Max C are for the specified mounting angle. Both measurements will change if the mounting angle changes.

ALUMINUM DIAGONAL PLOW SIZING INFORMATION

Dimensions - in. (mm)





Part Number	-	A	E	3	С		
Part Number	inches	(mm)	inches	(mm)	inches	(mm)	
CP-DAP-A30-43M-G83	30.00	(762)	43.00	(1092)	39.00	(991)	
CP-DAP-A36-51M-G83	36.00	(914)	51.00	(1295)	45.00	(1143)	
CP-DAP-A42-60M-G83	42.00	(1067)	60.00	(1524)	51.00	(1295)	
CP-DAP-A48-68M-G83	48.00	(1219)	68.00	(1727)	57.00	(1448)	
CP-DAP-A60-85M-G83	60.00	(1524)	85.00	(2159)	70.00	(1778)	
CP-DAP-A72-102M-G83	72.00	(1829)	102.00	(2591)	82.00	(2083)	

Notes:

- Standard sizes shown above. Other sizes are available from 18" (457 mm) to 72" (1829 mm).
- Min and Max B are for the specified mounting angle. Both measurements will change if the mounting angle changes.



520 9th Street • Gwinn, MI 49841 906.226.9747 800.991.2746 f: 906.226.9779 www.argonics.com

